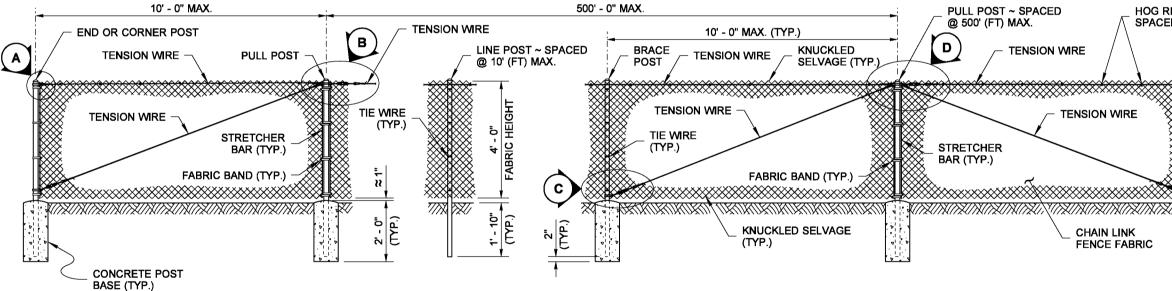
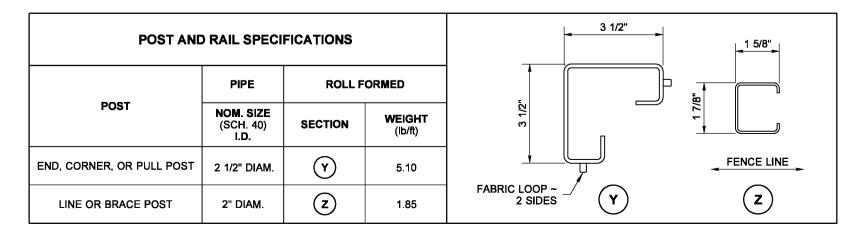


TYPE 3



TYPE 4



NOTES

- 1. All concrete post bases shall be 10" (in) minimum diameter.
- 2. Along the top and bottom, using Hog Rings, fasten the Chain Link Fence Fabric to the Tension Wire within the limits of the first full fabric weave.
- 3. Details are illustrative and shall not limit hardware design or post selection of any particular fence type.
- 4. Fencing shall be used for security and boundary delineation only.

SPACED @ 14" (IN) MAX. STRETCHER BAR FABRIC POST FABRIC BAND WITH CARRIAGE BOLT AND NUT ~ SPACED 15" (IN) MÀX.

HOG RINGS (TYP.) ~ SPACED @ 24" (IN) MAX.

BRACE POST

BRACE POST

TIE WIRES (TYP.) ~

METHOD OF FASTENING STRETCHER BAR TO POST

TIE WIRES (TYP.) ~ SPACED @ 14" (IN) MAX.




CHAIN LINK FENCE TYPES 3 AND 4

STANDARD PLAN L-20.10-03

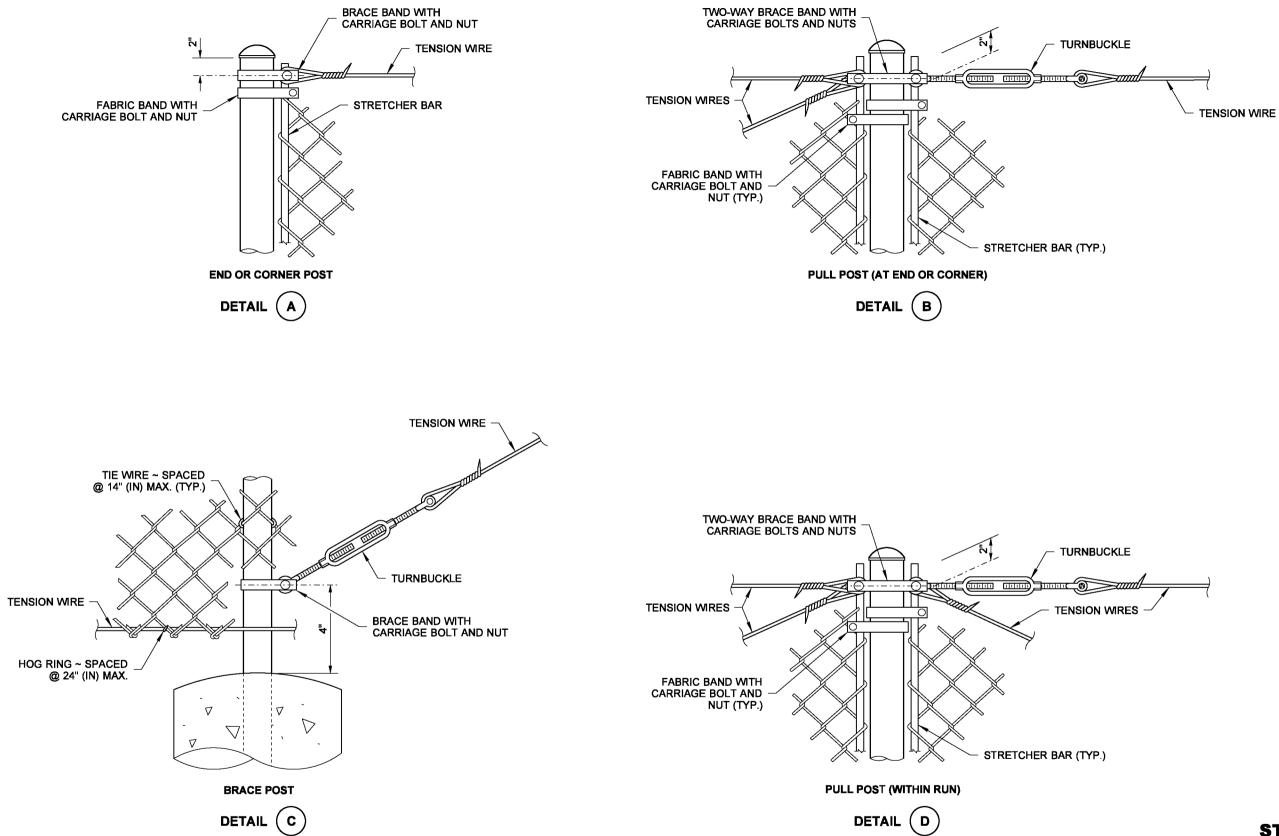
SHEET 1 OF 2 SHEETS

APPROVED FOR PUBLICATION



STATE DESIGN ENGINEER

Nashington State Department of Transportation





CHAIN LINK FENCE TYPES 3 AND 4

STANDARD PLAN L-20.10-03

SHEET 2 OF 2 SHEETS

APPROVED FOR PUBLICATION

